72-55TMC EN MORTISE LOCK

1. FUNCTION:

When the door close, the lock becomes locked automatically. The dead bolt throws out and the latch bolt is blocked.

When the controlled handle or panic handle is down, the dead bolt is withdraw inside the lock case and the latch bolt is release consequently.

Mechanical opening using key cylinder is always possible from both sides and the lock can be opened by inside handle (anti-panic feature)



2. TECHNICAL DETAILS

Operating voltage: 3.3-6V DC

• Current: Max. 120ma.

Micro switches: Max. 125V, 1A

Operating temperature:

-20°C - +60°C

Monitoring outputs: Deadbolt

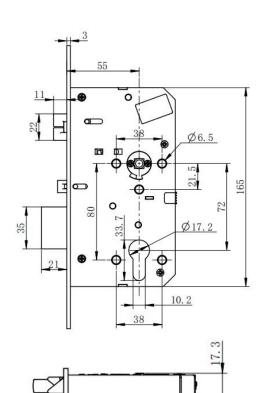
Bolt throw: 20 mm (deadbolt),

• 10 mm (double action bolt)

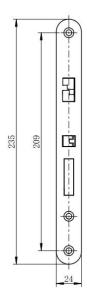
Backset: 55mmDistance: 72mmForend: 20, 24 mm

Spindle: 8x8mm

None handed



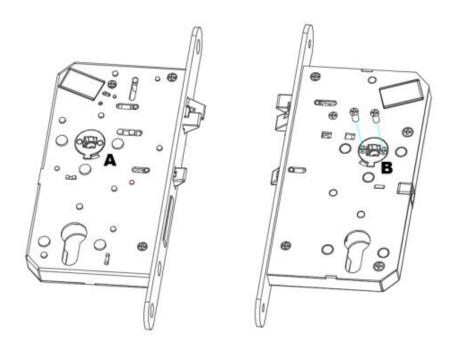
90



3. HANDED SETTING

The 2 handed screws forward interior.

If the delivery standard doesn't meet the handed requirement, change the 2 screws to other side.



4. WIRING DIAGRAM

